





INVADER FAMILY CATALOGUE 2022 ENGLISH

All technical information and values (e.g. lumen, output, beam angle or dimensions) correspond to the printing date or the creation date of this document and will not necessarily be updated. All changes and adaptations that serve to improve our products can be carried out without prior notice.

The latest data sheets can be configured at www.prolicht.at











OVERVIEW INDAVER FAMILY



INVADER FAMILY

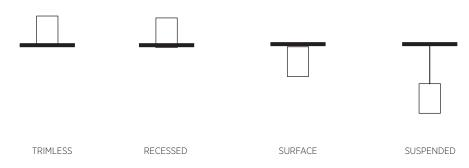
One look - boundless possibilities:


With the INVADER spotlight – PROLICHT once again demonstrates the great flexibility of its range. INVADER is characterised by the ease with which it can be configured and tailored to any individual situation – its technical sophistication and its visual identity. Whether you're looking for a WALLWASH or a PENDANT for pleasant restaurant lighting – something to set a dramatic scene in a retail-store or a harmonious lighting solution for a comfortable home – INVADER is a bespoke solution for every demand.

2 SHAPES



4 MOUNTING OPTIONS









INVADER COMPACT

With the new variants of Invader COMPACT this product family demonstrates the great flexibility of its range. INVADER COMPACT delivers the high output needed to create exciting lighting sceneries. For concrete installations, a special version was created to complete it universal application.







INVADER COMPACT ADJUSTABLE

With the new variants of INVADER COMPACT this product family demonstrates the great flexibility of its range. INVADER COMPACT delivers the high output needed to create exciting lighting sceneries. For concrete installations, a special version was created to complete it universal application.








INVADER COMPACT ADJUSTABLE | HOUSING: COLOR 03 CRYSTAL WHITE, CONE COLOR 25 GUN METAL







INVADER SURFACE

With the new variants of Invader COMPACT this product family demonstrates the great flexibility of its range. INVADER COMPACT delivers the high output needed to create exciting lighting sceneries. For concrete installations, a special version was created to complete it universal application.













INVADER SURFACE

The surface-mounted version of our INVADER is characterized by its high-quality housing in a compact size: \emptyset 75 x 125 mm. The driver of the luminaires is despite the small size integrated into the housing and can be configured as DALI or an ON/OFF version. Even Trough-Wiring is possible.

The delicate spotlight INVADER SURFACE is ideal for use as ceiling in residential or hospitality lighting. With the choice of a coordinated beam angle a wide range of lighting moods can be created. Almost endless color combinations give designers extraordinary creative freedom.



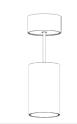


INVADER ROUND SUSPENDED: COLOR 02 BLACK VELVET, COLOR 03 CRYSTAL WHITE, COLOR 19 KISSING APHRODITE | TEXTILE CABLE BLACK | CANOPY: COLOR 02 BLACK VELVET



INVADER ROUND SUSPENDED

As a pendant luminaire INVADER HANGOVER impresses with the same range of color design options as the other INVADER spotlights. In addition, the power supply cable for the suspended version comes in different colors.



PROLICHT offers a wide range of colors in order to provide the creative freedom needed to tailor any luminaire to the respective overall concept or even set targeted accents.







INVADER ROUND SUSPENDED: COLOR 03 CRYSTAL WHITE | CONE: COLOR 24 GOLDEN HEART | TEXTILE CABLE BLACK | CANOPY COLOR 03 CRYSTAL WHITE





INVADER SUSPENDED


Colors add finishing touches to rooms and offer opportunities to shape the atmosphere. Warm tones create a cozy, communicative environment, whereas cool shades feel sleek, clean, and pure. Colors can be used to set accents, strengthen contrasts, or create a harmonious whole.



INVADER can be configured and tailored by selecting the color of the outside and the cone, the LED, the beam angle and even the color of the power feed cable.



INVADER SQUARE SURFACE | COLOR 25 GUN METAL | CONE: COLOR 24 GOLDEN HEART



CHOOSE YOUR COLOR

The blanking cone is illuminated in any color only by the scattered light from the reflector and provides architectural accents without distorting the light color. To change the color concept, the cone can be replaced after installation. Whether recessed or surface- mounted spotlights, wall lights or pendant luminaires - with the INVADER product family, complete objects can be equipped in a harmonized overall design.









WWW.PROLICHT.AT

CONFIGURATION MAKES A DIFFERENCE

Luminaires play an important role in your room design, which means that you need to have unlimited configurability. And that's what we at PROLICHT can give you. With all our lighting solutions.

Try it out and see for yourself what it means to create your own, tailor-made product from millions of possible combinations - with the help of our unique 3D configurator.







RAL Classic or any other special color on request









13 WATT


IP International Protection

IP44

INSTALLATION



COLOR TEMPERATURE CCT



BEAMWIDTH



COLOR





№ 86 mm | Ø 75 mm



RECESSED

№ 68 mm | Ø 75 mm



CONCRETE

№ 68 mm | Ø 95 mm

INVADER COMPACT

	C	СТ		LUMEN MAX.	WATT	CRI	IP			BEA	M ANGL	E		INSTALLATION DEPTH MIN. mm *	ARTN° TRIMLESS	ARTN° RECESSED	ARTN° CONCRETE
2700	3000	3500	4000	1123	13	90	IP44	SPOT	18°	FLOOD	36°	WIDE FLOOD	56°	55	120-0514	220-0970	220-0974
DIM	TO WARI	M 1800 -	2700	804	12	90	IP44	SPOT	16°	FLOOD	36°	WIDE FLOOD	56°	55	120-0516	220-0973	220-0977

 $[\]ensuremath{^*}$ The installation depth may vary due to the selection of the driver









13 WATT

IP International Protection

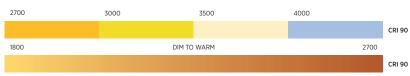
IP40

INSTALLATION



№ 68 mm | Ø 75 mm

COLOR TEMPERATURE CCT

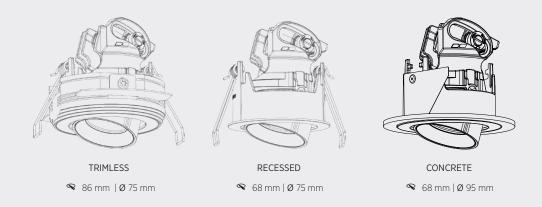


BEAMWIDTH

FLOOD 40°

WIDE FLOOD 54°

COLOR



INVADER COMPACT ADJUSTABLE

	C	СТ		LUMEN MAX.	WATT	CRI	IP			BE	AM ANGI	E		INSTALLATION DEPTH MIN. mm *	ARTN° TRIMLESS	ARTN° RECESSED	ARTN° CONCRETE
2700	3000	3500	4000	911	13	90	IP44	SPOT	22°	FLOOD	38°	WIDE FLOOD	48°	85	120-0517	220-1130	220-1134
DIM	TO WAR	M 1800 -	2700	772	12	90	IP44	SPOT	24°	FLOOD	40°	WIDE FLOOD	54°	85	120-0519	220-1133	220-1137

 $[\]ensuremath{^*}$ The installation depth may vary due to the selection of the driver







10 WATT

IP International Protection

IP20

INSTALLATION

TROUGH WIRING

COLOR TEMPERATURE CCT

2700 3000 3500 4000 CRI 90

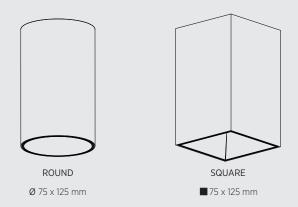
BEAMWIDTH







COLOR



INVADER ON

VERSION		C	СТ		LUMEN MAX.	WATT	CRI	IP			BE	AM ANGL	.E		ARTN° ON/OFF	ARTN° DALI
ROUND	2700	3000	3500	4000	1075	10	90	IP20	SPOT	16°	FLOOD	34°	WIDE FLOOD	60°	320-1030	320-1032
SQUARE	2700	3000	3500	4000	1075	10	90	IP20	SPOT	16°	FLOOD	34°	WIDE FLOOD	60°	320-1040	320-1042

POSSIBLE CONTROLS







10 WATT

IP International Protection

IP20

INSTALLATION

DRIVER INCLUDED / TROUGH WIRING

COLOR TEMPERATURE CCT



BEAMWIDTH

16°

FLOOD 34° VERY WIDE FLOOD 60°

TEXTILE CABEL LENGHT

2 METERS 6 METERS

TEXTILE CABEL COLOR





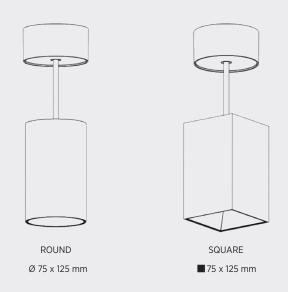






COLOR





INVADER SUSPENDED

VERSION		C	СТ		LUMEN MAX.	WATT	CRI	IP			BE	AM ANGI	.E		ARTN° STANDARD	ARTN° DALI
ROUND	2700	3000	3500	4000	1075	10	90	IP20	SPOT	16°	FLOOD	34°	WIDE FLOOD	60°	420-2620	420-2622
SQUARE	2700	3000	3500	4000	1075	10	90	IP20	SPOT	16°	FLOOD	34°	WIDE FLOOD	60°	420-2660	420-2662

POSSIBLE CONTROLS











EDITOR

Filippo Bettinzoli, PROLICHT PROLICHT GmbH | Austria 6091 Neu-Götzens | Gewerbepark 9 T +43 5234 33 499 | F + 43 5234 33 499 22 marketing@prolicht.at | www.prolicht.at

TECHNICAL SUPPORT Romain Hoffmann GRAPHIC DESIGN Tonia Wiedenmann

TEXT Julia Kopp PRODUCT PHOTOS Armin Kuprian

PRODUCT RENDERINGS Aurel Petic, MOZING STUDIO, Brandshoot

EDITION Autumn 2022



